10.00

Upholstered freestanding seated unit with solid wood, plywood and MDF frame.

Complete with fabric over foam.



### **PRODUCT SUMMARY**

#### Scope of Assessment:

From extraction of raw materials through to production of the final Office Furniture unit (cradle to gate).

See page 2 for more details.

All secondary data was obtained from the Regional Market: Ecolnvent database. used in conjunction

The primary market for our Office

### Data Used:

Primary data was used wherever possible A Desking solution designed and including for energy use during the core manufactured to last 10 years.

### Functional Unit:

with SimaPro 7.3.2, using European data Furniture products is Europe. The scope of this declaration reflects that.

#### MATERIAL DECLARATION **ENVIRONMENTAL SUMMARY**

Material:	Amount (kg):	Total (%):		
Plywood	33.60	42.85	Global Warming Potential (Kg Co2 Eq):	186.48
Solid Wood	0.88	1.12	Recycled Content (% By Weight):	10.00
MDF	16.00	20.41	Total Energy Consumption (Mj):	6237.89
PU Foam	26.40	33.67	Recyclability (% By Weight):	99.00
Fabric	1.52	1.94		
Steel	0.01	0.01	Date of Production: May 2022	

#### **ENVIRONMENTAL PRODUCT ANALYSIS**

This Environmental Product Analysis has been created in accordance with, and following the principles of ISO14025 and

All the Life Cycle Analysis data has been compiled, processed and verified by Oakdene Hollins Ltd.

Compilation and processing of LCA data performed by Dr. Dan Skinner (Oakdene Hollins Ltd.)

Verification of LCA and environmental data performed by Dr. Adrian Chapman (Oakdene Hollins Ltd.)

#### **SYSTEMBOUNDARIES** SPECI#LIST PRODUCTS

## SUSTAIN

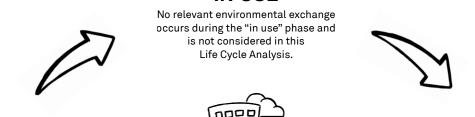
key word upon which to focus our attention is Sustainability rather than Recyclability in pure isolation.

Our business takes a truly holistic approach to the design, The Senator Group's products and processes.

The Senator Group has for many years acknowledged that the We harvest the resources back from the retired products then remanufacture or reintroduce the materials into our component manufacturers supply chain.

We believe in taking responsibility for our own actions ourmanufacture, supply and reclamation of our products. We see selves, wherever possible, rather than relying on third parties, or this as a cyclical process. From design to manufacture, use and abdicating our responsibilities by offsetting. The process of Susreclamation we aspire to minimise all environmental impacts of tainability is a cyclical one we understand this and we actively pursue this in everything that we do.


#### IN USE




#### **DOWNSTREAM END OF LIFE**

The Senator Group

The Downstream module of End of life (recycling) is not conthe product's life-cycle includes sidered in this Life Cycle Analysis transport of the product to The however all of The Senator Group's Senator Group's major market products are considered to be 99% recyclable.



CORE The core module of the product's life-cycle includes the transport of funiture components to The Senator Group's plants and the energy resources used during product assembly/packing/loading and transport.



**UPSTREAM** 

The upstream module of the product's life-cycle includes the extraction and treatment of raw materials, transport of the new material to the component suppliers and the manufacture of usable components from those materials.



The Senator Group offers a

full recycle service for all it's

customersand clients, to close

the recycling loop.

### **SYSTEM BOUNDARIES**

Resource (Kg)	Upstream	Core	Downstream	Total
From the Air	143.35	0.57	0.01	143.93
From the Ground	151.71	15.41	3.67	170.79
From The Water	0.00	0.00	0.00	0.00

#### **ENERGY CONSUMPTION**

Resource (MJ)	Upstream	Core	Downstream	Total
Biomass	1618.02	6.29	0.08	1624.39
Hydro	64.25	2.75	0.45	67.45
Solar	0.10	0.00	0.00	0.10
Wind	7.05	0.63	0.02	7.70
Non-Renewable Energy (MJ)	4309.61	185.76	42.88	4538.25
Total	5999.03	195.43	43.43	62.37.89

### **ENVIRONMENTAL IMPACT POTENTIAL**

Resource	Upstream	Core	Downstream	Total
Global Warming (Kg CO2 Equivalents)	173.35	10.61	2.52	186.48
Acidification (Kg SO2 Equivalents)	0.85	0.05	0.01	0.91
Eutrophication (Kg PO43 Equivalents)	0.04	0.00	0.00	0.04
Ozone Depletion (Kg CFC 11 Equivalents)	0.00	0.00	0.00	0.00
Photochemical Smog (Kg C2H4 Equivalents)	0.13	0.00	0.00	0.13

### **TOXIC EMISSIONS**

Resource (Kg)	Upstream	Core	Downstream	Total
From the Air	221.23	631.88	246.41	1099.52
From the Ground	0.12	0.07	0.03	0.23
From The Water	34.00	9.87	3.66	47.53

#### **RECYCLED CONTENT**

Total

Mate	(,, o m)	In Product (% by weight)
Material	Amount	Percent of Total
Plywood	00.00	00.00
Solid Wood	00.00	00.00
MDF	45.00	9.00
PU Foam	0.00	0.00
Fabric	50.00	0.00
Steel	50.00	1.00

### **CERTIFICATES**

FURNITURE

**INDUSTRY** 

SPECI#LIST PRODUCTS

· · · · • · · · · · · · · · · · · · · ·		i ii se oci tii ica
Quality Assurance	ISO 9001	Certified 1991
Envronmental Management	ISO 14001	Certified 2001
Chain of Custody	FSC®	Certified 2003
Sustainability	FISP	Certified 2006
Health & Safety Standard	BS OHSAS 18001	Certified 2015

Accreditation







SUSTAINABILITY External proof that Senator PROGRAMME (FISP) has implemented a robust system to monitor all energy Awarded by FIRA, this usage and have a process to sustainability certificate continually minimise energy is designed to monitor all sustainability aspects of a company's facilities and

operations. The Senator Group first company in the furniture achieved one of the first industry to achieve this sustainability certifications standard. within the furniture industry

## CHAIN OF CUSTODY ENVIRONMENTAL

Independent certification to prove Senator only purchases MFC/MDF/Chipboard from manufacturers who can prove they purchase their raw wood from sustainable sources.

First Cartified

We believe Senator was the

# MANAGEMENT

From extraction of raw materials through to production of the final Office Furniture unit (cradle to gate). See page 2 for more details.

### THE THREE R'S

Senator is committed to continually improving the sustainability of all environmental aspects within our business. To meet both international standards and our own environmental targets we apply the three R's principle-

- a public declaration of our

commitment to improving our

performance in every possible

REDUCE, REUSE AND RECYCLE.

Whilst recycling is the element which receives the most exposure it is actually the last option available and should never be the prime target in anyone's battle to reduce waste.

It is our duty as individuals and as a company to initially attempt to Reduce usage. Then we should look to Reuse wherever possible and finally, only after these two processes have been exhausted, should we consider Recycling.



#### **ASSESSMENT CONSIDERATIONS**

The following necessary assumptions and considerations were made during the course of the Life-Cycle Analysis:

- Manufacture of the furniture components was assumed to take place in the same factory in which the raw materials were processed, due to a lack of case-specific data.
- The transport of all materials, components and finished products was assumed to be via 16-32t Euro 5

 All LCA data was modelled using the IMPACT 2002+ (v2.06) method.

Global Headquarters, Altham Business Park, Accrington, Lancashire, BB5 5YE. T +44 [0]1282 725000

thesenatorgroup.com