

PRODUCT SUMMARY

From extraction of raw materials through to production of the final Office Furniture unit (cradle to gate).

See page 2 for more details.

including for energy use during the core manufactured to last 10 years.

All secondary data was obtained from the Regional Market: Ecolnvent database. used in conjunction

The primary market for our Office

Functional Unit:

Primary data was used wherever possible A Desking solution designed and

with SimaPro 7.3.2, using European data Furniture products is Europe. The scope of this declaration reflects that.

ENVIRONMENTAL SUMMARY MATERIAL DECLARATION

Amount (kg):	Total (%):		
5.32	43.15	Global Warming Potential (Kg Co2 Eq):	29.69
0.31	2.51	Recycled Content (% By Weight):	46.35
0.60	4.87	Total Energy Consumption (Mj):	758.74
6.00	48.66	Recyclability (% By Weight):	99.00
0.10	0.81	Date of Production: February 2023	
	5.32 0.31 0.60 6.00	0.31 2.51 0.60 4.87 6.00 48.66	5.32 43.15 Global Warming Potential (Kg Co2 Eq): 0.31 2.51 Recycled Content (% By Weight): 0.60 4.87 Total Energy Consumption (Mj): 6.00 48.66 Recyclability (% By Weight):

ENVIRONMENTAL PRODUCT ANALYSIS

This Environmental Product Analysis has been created in accordance with, and following the principles of ISO14025 and

All the Life Cycle Analysis data has been compiled, processed and verified by Oakdene Hollins Ltd.

Compilation and processing of LCA data performed by Dr. Dan Skinner (Oakdene Hollins Ltd.)

Verification of LCA and environmental data performed by Dr. Adrian Chapman (Oakdene Hollins Ltd.)

SUSTAIN

SPECI#LIST PRODUCTS

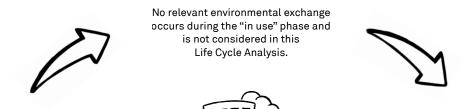
The Senator Group has for many years acknowledged that the We harvest the resources back from the retired products then key word upon which to focus our attention is Sustainability rather than Recyclability in pure isolation.

Our business takes a truly holistic approach to the design, The Senator Group's products and processes.

remanufacture or reintroduce the materials into our component manufacturers supply chain.

We believe in taking responsibility for our own actions ourmanufacture, supply and reclamation of our products. We see selves, wherever possible, rather than relying on third parties, or this as a cyclical process. From design to manufacture, use and abdicating our responsibilities by offsetting. The process of Susreclamation we aspire to minimise all environmental impacts of tainability is a cyclical one we understand this and we actively pursue this in everything that we do.

IN USE



The Senator Group

UPSTREAM

The upstream module of the product's


life-cycle includes the extraction and

treatment of raw materials, transport of the new material to the component

suppliers and the manufacture of usable components from those materials.

END OF LIFE

End of life (recycling) is not considered in this Life Cycle Analysis however all of The Senator Group's products are considered to be 99% recyclable.



DOWNSTREAM


The Downstream module of

the product's life-cycle includes

transport of the product to The

Senator Group's major market

CORE The core module of the product's life-cycle includes the transport of funiture components to The Senator Group's plants and the energy resources used during product assembly/packing/loading and transport.





the recycling loop.

The Senator Group offers a

full recycle service for all it's

customersand clients, to close

SYSTEM BOUNDARIES

SPECI*LIST PRODUCTS

Resource (Kg)	Upstream	Core	Downstream	Total
From the Air	17.33	0.55	0.00	17.88
From the Ground	26.07	7.68	0.58	34.33
From The Water	0.00	0.00	0.00	0.00

ENERGY CONSUMPTION

Resource (MJ)	Upstream	Core	Downstream	Total
Biomass	191.98	6.12	0.01	198.11
Hydro	15.87	1.79	0.07	17.73
Solar	0.02	0.00	0.00	0.02
Wind	1.43	0.59	0.00	2.02
Non-Renewable Energy (MJ)	438.70	95.42	6.74	540.86
Total	648.00	103.92	6.82	758.74

ENVIRONMENTAL IMPACT POTENTIAL

Resource	Upstream	Core	Downstream	Total
Global Warming (Kg CO2 Equivalents)	23.99	5.30	0.40	29.69
Acidification (Kg SO2 Equivalents)	0.12	0.02	0.00	0.14
Eutrophication (Kg PO43 Equivalents)	0.01	0.00	0.00	0.01
Ozone Depletion (Kg CFC 11 Equivalents)	0.00	0.00	0.00	0.00
Photochemical Smog (Kg C2H4 Equivalents)	0.01	0.00	0.00	0.01

TOXIC EMISSIONS

esource (Kg)	Upstream	Core	Downstream	Total	
rom the Air	29.13	112.72	38.75	180.60	
rom the Ground	0.02	0.01	0.00	0.04	
rom The Water	3.33	2.16	0.58	6.07	

RECYCLED CONTENT

Total

матепат	Material (% by weight)	In Product (% by weight)	
Material	Amount	Percent of Total	
Plywood	45.00	19.35	
Solid Wood	00.00	00.00	
OSB Board	50.00	2.50	
PU Foam	50.00	24.50	
Fabric	00.00	0.00	

CERTIFICATES

FURNITURE

SUSTAINABILITY

Awarded by FIRA, this

operations. The Senator Group

achieved one of the first

sustainability certifications

within the furniture industry

- a public declaration of our

commitment to improving our

performance in every possible

INDUSTRY

Quality Assurance	ISO 9001	Certified 1991
Envronmental Management	ISO 14001	Certified 2001
Chain of Custody	FSC®	Certified 2003
Sustainability	FISP	Certified 2006
Health & Safety Standard	BS 0HSAS 18001	Certified 2015

Accreditation







CHAIN OF CUSTODY ENVIRONMENTAL Independent certification to

External proof that Senator PROGRAMME (FISP) has implemented a robust system to monitor all energy usage and have a process to sustainability certificate continually minimise energy is designed to monitor all sustainability aspects of a company's facilities and

ENERGY

MANAGEMENT:

first company in the furniture industry to achieve this standard.

prove Senator only purchases manufacturers who can prove they purchase their raw wood

MANAGEMENT

MFC/MDF/Chipboard from from sustainable sources.

We believe Senator was the

First Certified

From extraction of raw materials through to production of the final Office Furniture unit (cradle to gate). See page 2 for more details.

THE THREE R'S

Senator is committed to continually improving the sustainability of all environmental aspects within our business. To meet both international standards and our own environmental targets we apply the three R's principle-

REDUCE, REUSE AND RECYCLE.

Whilst recycling is the element which receives the most exposure it is actually the last option available and should never be the prime target in anyone's battle to reduce waste.

It is our duty as individuals and as a company to initially attempt to Reduce usage. Then we should look to Reuse wherever possible and finally, only after these two processes have been exhausted, should we consider Recycling.



ASSESSMENT CONSIDERATIONS

The following necessary assumptions and considerations were made during the course of the Life-Cycle Analysis:

- Manufacture of the furniture components was assumed to take place in the same factory in which the raw materials were processed, due to a lack of case-specific data.
- The transport of all materials, components and finished products was assumed to be via 16-32t Euro 5

 All LCA data was modelled using the IMPACT 2002+ (v2.06) method.

thesenatorgroup.com

Global Headquarters, Altham Business Park, Accrington, Lancashire, BB5 5YE. T +44 [0]1282 725000 46.35